

Published on Web 11/29/2010

Indolyne Experimental and Computational Studies: Synthetic Applications and Origins of Selectivities of Nucleophilic Additions

G-Yoon J. Im, Sarah M. Bronner, Adam E. Goetz, Robert S. Paton, Paul H.-Y. Cheong, K. N. Houk,* and Neil K. Garg*

Department of Chemistry and Biochemistry, University of California, Los Angeles, California 90095, United States

Received September 24, 2010; E-mail: houk@chem.ucla.edu; neilgarg@chem.ucla.edu

Abstract: Efficient syntheses of 4,5-, 5,6-, and 6,7-indolyne precursors beginning from commercially available hydroxyindole derivatives are reported. The synthetic routes are versatile and allow access to indolyne precursors that remain unsubstituted on the pyrrole ring. Indolynes can be generated under mild fluoride-mediated conditions, trapped by a variety of nucleophilic reagents, and used to access a number of novel substituted indoles. Nucleophilic addition reactions to indolynes proceed with varying degrees of regioselectivity; distortion energies control regioselectivity and provide a simple model to predict the regioselectivity in the nucleophilic additions to indolynes and other unsymmetrical arynes. This model has led to the design of a substituted 4,5-indolyne that exhibits enhanced nucleophilic regioselectivity.

Introduction

The indole heterocycle (1, Figure 1) is observed in an astonishing number of natural products and medicinal agents. ^{1,2} More than 10,000 biologically active indole derivatives have been discovered to date, of which over 200 are currently marketed as pharmaceuticals or are undergoing clinical trials. ³ These include the common chemotherapeutics vincristine, vinorelbine, and vinblastine. ⁴ Despite the development of an impressive array of strategies to synthesize C2- and C3-functionalized indoles, ⁵ methods to access benzenoid-substituted indoles remain limited. ¹

Our approach to benzenoid-substituted indoles contrasts with the usual paradigm of indole reactivity. The indole heterocycle is typically exploited for its nucleophilic character ($1 \rightarrow 2$, Figure

- (1) (a) Sundberg, R. J. The Chemistry of Indoles; Academic Press: New York, 1970. (b) Sundberg, R. J. Pyrroles and Their Benzoderivatives: Synthesis and Applications. In Comprehensive Heterocyclic Chemistry; Katritzky, A. R., Rees, C. W., Eds.; Pergamon Press: Oxford, 1984; Vol. 4, pp 313–376. (c) Sundberg, R. J. Indoles (Best Synthetic Methods); Academic Press: New York, 1996; pp 7–11. (d) Joule, J. A. Indole and its Derivatives. In Science of Synthesis: Houben-Weyl Methods of Molecular Transformations; Thomas, E. J., Ed.; George Thieme Verlag: Stuttgart, 2000; Category 2, Vol. 10, Chapter 10.13.
- (2) (a) Horton, D. A.; Bourne, G. T.; Smyth, M. L. Chem. Rev. 2003, 103, 893–930. (b) de Sá Alves, F. R.; Barreiro, E. J.; Fraga, C. A. M. Mini-Rev. Med. Chem. 2009, 9, 782–793.
- (3) MDL Drug Data Report; MDL Information Systems Inc.: San Leandro, CA
- (4) (a) Kidwai, M.; Venkataramanan, R.; Mohan, R.; Sapra, P. Curr. Med. Chem. 2002, 9, 1209–1228. (b) Guerite, F.; Fahy, J. The Vinca Alkaloids. In Anticancer Agents from Natural Products; Cragg, G. M., Kingston, D. G. I., Newman, D. J., Eds.; CRCC Press LLC: Boca Raton, 2005; pp 123–135. (c) American Cancer Society Chemotherapy Principles. http://www.cancer.org/docroot/eto/eto_1_3_chemotherapy_principles.asp (accessed Oct 10, 2009).
- (5) For a recent review, see: Bandini, M.; Eichholzer, A. Angew. Chem., Int. Ed. 2009, 48, 9608–9644.

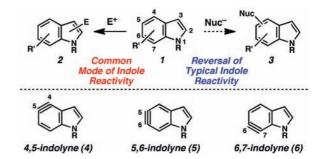


Figure 1. Indole reactivity and indolyne targets 4-6.

1); 6 however, methods for rendering indoles susceptible to attack by nucleophiles are rare $(1 \rightarrow 3)$. 7 We envisioned that aryne derivatives of indoles, or "indolynes" (e.g., 4-6), could serve as electrophilic indole surrogates. This umpolung of the indole reactivity would not only be conceptually interesting but also provide unconventional strategies to access polysubstituted indoles. Such motifs are often considered medicinally 'privileged' and are also observed in countless natural products, such as the complex bioactive alkaloids 7-18 (Figure 2).

Whereas arynes have been studied extensively over the past century, ^{8,9} indole derivatives of arynes have received less attention. Indolynes were first reported in the 1960s by Igolen and co-workers. ¹⁰ In a key experiment, it was found that C3-unsubstituted 4,5-indolyne **20** could be generated from 5-bro-

⁽⁶⁾ For the nucleophilicity of N-methylindole, see: Mayr, H.; Kempf, B.; Ofial, A. R. Acc. Chem. Res. 2003, 36, 66–77.

⁽⁷⁾ For the activation of indoles with stoichiometric chromium, see: (a) Semmelhack, M. F.; Rhee, H. *Tetrahedron Lett.* 1993, 34, 1399–1402.
(b) Semmelhack, M. F.; Knochel, P.; Singleton, T. *Tetrahedron Lett.* 1993, 34, 5051–5054. (c) Semmelhack, M. F.; Wulff, W.; Garcia, J. L. *J. Organomet. Chem.* 1982, 240, C5–C10. For an example of Pdd catalyzed arylation in complex molecule synthesis, see: (d) MacKay, J. A.; Bishop, R. L.; Rawal, V. H. *Org. Lett.* 2005, 7, 3421–3424.

Figure 2. Benzenoid-substituted indole natural products 7-18.

Figure 3. Previous indolyne studies.

moindole (19) and KNH₂ in ammonia to afford a complex mixture of products, which upon purification furnished 4- and 5-aminoindole products 21 and 22 (Figure 3). The field of indolyne chemistry lay dormant for over four decades, ¹¹ until our groups and Buszek's laboratory entered the area. In 2007,

- (8) For reviews, see: (a) Pellissier, H.; Santelli, M. Tetrahedron 2003, 59, 701–730. (b) Wenk, H. H.; Winkler, M.; Sander, W. Angew. Chem., Int. Ed. 2003, 42, 502–528. (c) Sanz, R. Org. Prep. Proc. Int. 2008, 40, 217–291.
- (9) For reviews regarding heteroaromatic arynes, see: (a) Reinecke, M. G. Tetrahedron 1982, 38, 427–498. (b) Kauffmann, T.; Wirthwein, R. Angew. Chem., Int. Ed. 1971, 10, 20–33.
- (10) (a) Julia, M.; Huang, Y.; Igolen, J. C. R. Acad. Sci., Ser. C 1967, 265, 110–112. (b) Igolen, J.; Kolb, A. C. R. Acad. Sci., Ser. C 1969, 269, 54–56, For related studies, see: (c) Julia, M.; Goffic, F. L.; Igolen, J.; Baillarge, M. C. R. Acad. Sci., Ser. C 1967, 264, 118–120. (d) Julia, M.; Igolen, J.; Kolb, M. C. R. Acad. Sci., Ser. C 1971, 273, 1776–1777.
- (11) Attempts to synthesize 2,3-indolynes were put forth, but were not successful; see: (a) Muller, H. Dissertation, University of Heidelberg, 1964. (b) Hoffman, R. W. *Dehydrobenzene and Cycloalkynes*; Academic Press: New York, 1967. (c) Conway, S. C.; Gribble, G. W. *Heterocycles* 1992, 34, 2095–2108.

Buszek's laboratory demonstrated that C3-substituted indolynes could be generated from dihaloindoles in the presence of butyllithium reagents. ^{12a} The presumed indolyne intermediates were trapped with furan to afford Diels—Alder products (e.g., $23 + 24 \rightarrow 26$). Further studies have been reported by Buszek, ¹² which include indolyne Diels—Alder reactions of substituted furans and cyclopentadiene, the total synthesis of trikentrin A and herbindole A using an indolyne Diels—Alder reaction, and access to N- and C3-substituted indolynes from silyltriflate precursors for use in the furan Diels—Alder reaction.

In this article, ¹³ we report efficient syntheses of 4,5-, 5,6-, and 6,7-indolyne precursors beginning from commercially available hydroxyindole derivatives. The synthetic routes are versatile and for the first time allow access to indolynes that remain unsubstituted at N1, C2, and C3 of the pyrrole ring. Indolynes can be generated under mild fluoride-mediated conditions, trapped by a variety of reagents, and used to access a number of novel substituted indoles. Nucleophilic addition reactions to indolynes proceed with varying degrees of regioselectivity. A computational and experimental study reveals that distortion energies control regioselectivity and provides a simple model for predicting the regioselectivity in the nucleophilic addition to indolynes and unsymmetrical arynes. This

^{(12) (}a) Buszek, K. R.; Luo, D.; Kondrashov, M.; Brown, N.; VanderVelde, D. Org. Lett. 2007, 9, 4135–4137. (b) Brown, N.; Luo, D.; Vander-Velde, D.; Yang, S.; Brassfield, A.; Buszek, K. R. Tetrahedron Lett. 2009, 50, 63–65. (c) Buszek, K. R.; Brown, N.; Luo, D. Org. Lett. 2009, 11, 201–204. (d) Brown, N.; Luo, D.; Decapo, J. A.; Buszek, K. R. Tetrahedron Lett. 2009, 50, 7113–7115. (e) Garr, A. N.; Luo, D.; Brown, N.; Cramer, C. J.; Buszek, K. R.; VanderVelde, D. Org. Lett. 2010, 12, 96–99.

⁽¹³⁾ For preliminary communications involving this work, see: (a) Bronner, S. M.; Bahnck, K. B.; Garg, N. K. Org. Lett. 2009, 11, 1007–1010.
(b) Cheong, P. H.-Y.; Paton, R. S.; Bronner, S. M.; Im, G.-Y.; Garg, N. K.; Houk, K. N. J. Am. Chem. Soc. 2010, 132, 1267–1269.

Scheme 1

model has led to the design of a substituted 4,5-indolyne that exhibits enhanced nucleophilic regionselectivity.

Results and Discussion

Synthesis of a 4,5-Indolyne Precursor and Synthetic Applications. To initiate studies, 4,5-indolyne 29 was selected as our primary target (Scheme 1). If accessible under mild reaction conditions, indolyne 29 could undergo nucleophilic additions and pericyclic reactions to provide a range of synthetic applications. We elected to utilize Kobayashi's approach to aryne generation ¹⁴ and hypothesized that indolyne 29 could be obtained from indolyl silyltriflate precursor 27. At the time of our studies, routes to indolyl silyltriflates were not known ¹⁵ but could plausibly begin from commercially available hydroxyindole derivatives (e.g., 28).

The synthesis of an appropriate indolyl silyltriflate proved challenging, primarily because of the acidity of the C2 hydrogen and the electron-rich nature of the indole ring. Nonetheless, extensive experimentation led to the development of an efficient route to silyltriflate **27** (Scheme 2). Commercially available 5-benzyloxyindole (**33**) was converted to hydroxyindole **28** following a known two-step sequence. Reaction of hy-

- (14) Himeshima, Y.; Sonoda, Y.; Kobayashi, H. Chem. Lett. 1983, 1211–1214.
- (15) Subsequently, Buszek reported routes to N-Me-C3-phenyl-substituted indolyl silyltriflates using a Fischer indolization strategy; see ref 12b.
- (16) The electron-rich indole was prone to undesired reactions at C3 and protodesilylation at C4.
- (17) (a) Stadlwieser, J. F.; Dambaur, M. E. Helv. Chim. Acta 2006, 89, 936–946. (b) Gwaltney, S. L.; Imade, H. M.; Barr, K. J.; Li, Q.; Gehrke, L.; Credo, R. B.; Warner, R. B.; Lee, J. Y.; Kovar, P.; Wang, J.; Nukkala, M. A.; Zielinski, N. A.; Frost, D.; Ng, S. C.; Sham, H. L. Bioorg. Med. Chem. Lett. 2001, 11, 871–874.

droxyindole 28 with isopropyl isocyanate, in the presence of catalytic Et₃N, afforded carbamate 34. Of note, conversion of 33 to carbamate 34 proceeds in 85% yield and requires only one final chromatographic purification. Following the protocol disclosed by Snieckus and Hoppe, 19 carbamate 34 underwent o-lithiation/silylation to provide silyl carbamate 35.²⁰ Testament to the outstanding ortho-directing ability of carbamates, ²¹ the relatively acidic C2 proton of the N-methylindole is not disturbed in this process. Although initial attempts to elaborate silyl carbamate 35 to silyltriflate 27 in a stepwise fashion were met with difficulty, 22 an efficient one-pot deprotection/triflation sequence proved successful. Our optimized route to silvltriflate 27 can be carried out on multigram scale and proceeds in 63% overall yield. To confirm that silyltriflate 27 would function as a suitable precursor to the targeted 4,5-indolyne 29, silyltriflate 27 was reacted with TBAF in the presence of furan (24) to afford Diels-Alder product 36 in 85% yield.

A number of heteroatom- and carbon-based nucleophiles undergo smooth reaction with indolyne **29**, which indeed functions as an electrophilic indole surrogate (Table 1). Treatment of silyltriflate **27** with *p*-cresol in the presence of CsF led to the formation of products **37a** and **37b** (entry 1). Similarly, the use of aniline as the nucleophilic trapping agent provided adducts **38a** and **38b** (entry 2),²³ whereas trapping with *p*-methylthiophenol afforded sulfur-containing products **39a** and **39b** (entry 3). With respect to carbon-based nucleophiles, the use of a cyclic β -enaminoketone generated indole products **40a** and **40b** (entry 4).²⁴ Furthermore, trapping with potassium cyanide afforded cyanoindoles **41a** and **41b** (entry 5). The latter result is notable because cyanide has rarely been used in nucleophilic addition reactions to arynes.²⁵

A variety of formal cycloaddition processes involving indolyne **29** were used to access several unique 4,5-disubstituted indole derivatives (Table 2). For instance, reaction of benzylazide and silyltriflate **27**, in the presence of TBAF, provided access to indolyltriazoles **42a** and **42b** in 86% yield via a formal aryne cycloaddition (entry 1).²⁶ Moreover, a formal [2 + 2] cycloaddition provided indolylcyclobutanones **43a** and **43b** (entry 2), whereas a variant involving cycloaddition followed by fragmentation provided ketoesters **44a** and **44b** (entry 3).²⁷ Of note, each of the examples shown in Tables 1 and 2 reflect an interesting general preference for initial nucleophilic attack at C5 of the presumed 4,5-indolyne intermediate **29** with selectivity as high as 12.5:1 (Table 1, entry 2). An explanation for this observation is presented in the latter part of this manuscript.

- (18) 5-Hydroxyindoles can also be readily prepared by the classic Nenitzescu indole synthesis; for a review, see: Allen, G. R. *Org. React.* **1973**, *20*, 337–454.
- (19) (a) Kauch, M.; Snieckus, V.; Hoppe, D. J. Org. Chem. 2005, 70, 7149–7158. (b) Kauch, M.; Hoppe, D. Synthesis 2006, 1578–1589.
- (20) For the selective C4 lithiation of a related *N*-silylated substrate, see: Griffen, E. J.; Roe, D. G.; Snieckus, V. *J. Org. Chem.* **1995**, *60*, 1484–1485
- (21) Snieckus, V. Chem. Rev. 1990, 90, 879-933.
- (22) Cleavage of the carbamate of **35** was routinely accompanied by loss of the C4 silyl substituent under a variety of reaction conditions.
- (23) Liu, Z.; Larock, R. C. J. Org. Chem. 2006, 71, 3198–3209.
- (24) Ramtohul, Y. K.; Chartrand, A. Org. Lett. 2007, 9, 1029–1032.
- (25) Scardiglia, F.; Roberts, J. D. Tetrahedron 1958, 3, 197-208.
- (26) (a) Shi, F.; Waldo, J. P.; Chen, Y.; Larock, R. C. *Org. Lett.* **2008**, *10*, 2409–2412. (b) Campbell-Verduyn, L.; Elsinga, P. H.; Mirfeizi, L.; Dierckx, R. A.; Feringa, B. L. *Org. Biomol. Chem.* **2008**, *6*, 3461–3463.
- (27) Tambar, U. K.; Stoltz, B. M. J. Am. Chem. Soc. 2005, 127, 5340-5341

Table 1. Nucleophilic Additions to 4,5-Indolyne 29

entry	trapping agent	products	yield (ratio)
1ª	Me OH	Me Me O O O O O O O O O O O O O O O O O	80% yield (3:1)
2 ^a	NH ₂	HN 5 NH 4 A 38b Me	91% yield (12.5:1)
3ª	Me SH	Me Me S S S S S N Me Me Me Me Me Me Me	88% yield (2:1)
4 b	$\bigvee_{0}^{NH_{2}}$	NH ₂ 5 NH ₂ NH ₂ NH ₂ NH ₂ NH ₂ A0a A0b	<i>58% yield</i> (10:1)
5 ^a	KCN	NC 5 + CN 4 4 1 1 1 1 1 1 1 1	85% yield (3.3:1)

 a Conditions: 27, CsF, CH₃CN, 50 °C. b Conditions: 27, CsF, CH₃CN, 40 °C.

Table 2. Formal Cycloaddition Reactions of 4,5-Indolyne 29

entry	trapping agent	products	yield (ratio)
1 ^a	N ₃ —Bn	Bn-N ₅ + N-N, Bn N-N, Me 42a 42b	86% yield (2.4:1)
2 ^b	EtO OEt	43a + O 44 Me 43b Me	86% yield (5.5:1)
3 ^c	EtO Me	EtO ₂ C O Me O CO ₂ Et N Me A4a A4a A4b	68% yield (2:1)

 a Conditions: 27, TBAF, CH₃CN, 23 °C. b Conditions: 27, CsF, CH₃CN, 23 °C. c Conditions: 27, CsF, CH₃CN, 80 °C.

Diels—Alder reactions of indolyne **29** were also investigated as a means to access additional 4,5-disubstituted indole products from silyltriflate **27** (Table 3). In addition to furan (see Scheme 2), *N*-Boc-pyrrole and cyclopentadiene could also be used to trap indolyne **29**, thus affording adducts **45** and **46**, respectively (entries 1 and 2). Furthermore, reaction in the presence of α-pyrone produced benzoindole **47** (entry 3), presumably via a Diels—Alder/retro-Diels—Alder process with concomitant loss

Table 3. Diels-Alder Reactions of 4,5-Indolyne 29

entry	trapping agent	product	yield
1 ^a	Boc N	Boc N Me	83% yield
2 ^a		45 N _{Me}	65% yield
3 _p		N _{Me}	85% yield
4 °		NMe 48	72% yield

 a Conditions: 27, TBAF, CH₃CN, 23 °C. b Conditions: 27, CsF, CH₃CN, 100 °C. ° Conditions: 27, CsF, CH₃CN, 80 °C.

Scheme 3

of CO₂. Finally, trapping of indolyne **29** with anthracene furnished indolyltriptycene **48** in 72% yield (entry 4).

Stability and Functionalization of Indolyne Precursors. Our studies (vide supra) show that indolyne methodology can be used to access a range of unique indole derivatives. It should be noted that C3 in all indolyne adducts remains unfunctionalized and could be easily substituted if so desired. Alternatively, we hypothesized that silyltriflate 27 could be further substituted before indolyne generation and trapping. As shown in Scheme 3, silyltriflate 27 is stable to a range of reaction conditions and can be readily functionalized at C3 through bromination $(27 \rightarrow 49)$, ²⁸ formylation $(27 \rightarrow 50)$, ²⁹ or Lewis-acid-mediated acetylation $(27 \rightarrow 51)$. Furthermore, in each case, the silyltriflate

⁽²⁸⁾ Garg, N. K.; Sarpong, R.; Stoltz, B. M. J. Am. Chem. Soc. 2002, 124, 13179–13184.

⁽²⁹⁾ Vilsmeier, A.; Haack, A. Ber. 1927, 60, 119–122.

Scheme 4

59

TMS Br THF, -78 °C THS, -78 °C THO TMS B O Phl, K₃PO₄ Pd(PPh₃)₄ 1,4-dioxane 80
$$\rightarrow$$
 100 °C (87% yield)

TMS Me (5 equiv) CsF, CH₃CN (70% yield)

Scheme 5

i. TBSOTf, TMEDA, Et₂O THF, 0 \rightarrow 23 °C THSCI

DBU, Et₂NH CH₄CN, 40 °C

remains intact, allowing for subsequent indolyne generation and trapping. By employing furan (24) as a trapping agent, indolyne cycloadducts 52, 53, and 54 could be obtained in good yield.

then, PhNTf₂, 23 °C

(70% vield)

(10% vield)

The reaction sequence highlighted in Scheme 4 demonstrates the viability of carrying indolyl silyltriflates through multistep synthesis. 3-Bromo silyltriflate **49** was treated with *t*-BuLi at -78 °C to facilitate halogen—metal exchange. Subsequent quenching with borolane **55** delivered boronic ester **56** in 72% yield. Next, boronic ester **56** underwent Pd-catalyzed Suzuki—Miyaura coupling with iodobenzene at 100 °C to furnish 3-phenyl silyltriflate **57**. It is noteworthy that the silyltriflate functionality withstands both harsh base (i.e., *t*-BuLi) and Pd(0). Treatment of silyltriflate **57** with CsF in the presence of furan (**24**) provided adduct **26** in 70% yield, thus demonstrating that silyltriflate **57** serves as an efficient precursor to indolyne **25**.

Generation and Trapping of 5,6- and 6,7-Indolynes. Our strategy for preparing indolyl silyltriflates from hydroxyindole precursors proved amenable to the synthesis of 5,6- and 6,7- indolyne precursors. The synthesis of 5,6-indolyne precursor 59 is depicted in Scheme 5. As described earlier, *o*-lithiation/silylation of carbamate 34 afforded C4-silylated indole 35 in 84% yield, which could be elaborated to 4,5-indolyne precursor 27 (see Scheme 2). However, the C6-silylated indole 58 also formed in this process in 10% yield. Carbamate cleavage, followed by stirring with PhNTf₂, provided silyltriflate 59 in 70% yield. The overall route to 59, although low yielding, enabled our early studies of 5,6-indolynes. Higher yielding routes to 5,6-indolyne precursors were later developed (vide infra).

Scheme 6

A suitable silyltriflate precursor to a 6,7-indolyne proved most difficult to access. Exploratory efforts beginning from 7-hydroxyindole derivatives failed. For example, 7-benzyloxyindole **60** was elaborated to carbamate **61** using our standard two-step sequence (Scheme 6). Attempts to effect the *o*-lithiation/silylation of carbamate **61** led to competitive C2 lithiation and decomposition products rather than to the desired silylcarbamate **62**. Thus, silyltriflate **63** was inaccessible.

Unsuccessful efforts to synthesize silyltriflate **63** (see Scheme 6) led us to pursue the synthesis of regioisomeric silyltriflate **68** (Scheme 7). Readily available 6-benzyloxyindole **64** was smoothly converted to carbamate **65** in 77% yield. Subsequent treatment of carbamate **65** with TBSOTf and TMEDA, followed by *n*-BuLi, led primarily to C7 lithiation.³⁰ Quenching with

Figure 4. Generation and trapping of 5,6- and 6,7-indolynes 69 and 71.

⁽³⁰⁾ Quenching of the presumed carbanion with MeOD led to complete deuterium incorporation at C7.

⁽³¹⁾ The intermediate silyl alcohol readily undergoes protodesilylation by DBLI-H⁺

⁽³²⁾ Removal of the N-TIPS of 76 occurs more readily than indolyne formation.

Scheme 8

BnO
$$\frac{1}{33}$$
 $\frac{1}{10}$ $\frac{1}{$

Scheme 9

TMSCl delivered silylcarbamate **66**. Although our previously described protocol for elaborating aryl carbamates to aryl triflates led primarily to hydroxyindole **67**,³¹ a modified procedure using *n*-BuLi in place of DBU furnished silyltriflate **68** in 91% yield.

To confirm that silyltriflates **59** and **68** serve as efficient indolyne precursors, each compound was independently subjected to furan (**24**) in the presence of fluoride sources (Figure 4). Trapping of 5,6-indolyne **69** delivered adduct **70** in 92% yield. Similarly, 6,7-indolyne **71** underwent [4 + 2] cycloaddition to provide adduct **72** in 95% yield. Nucleophilic additions and formal cycloadditions of indolynes **69** and **71** were also carried out and, as will be described below, found to proceed efficiently and with interesting regioselectivities.

Indolyne Precursors with Alternative N-Substituents. Having discovered that indolynes can be generated under mild fluoridemediated conditions and serve as building blocks for the synthesis of polysubstituted indoles, we synthesized indolyne precursors with alternative N-substituents. Indolyl silyltriflates with removable groups, such as Boc and TIPS, were pursued, in addition to N-unsubstituted silyltriflates. Syntheses of the targeted indolyne precursors in the 4,5-indolyne series are shown in Scheme 8 and parallel our synthesis of 4,5-indolyne precursor 27 (see Scheme 2). Beginning with TIPS protection of 5-benzyloxyindole (33), N-TIPS-silyltriflate 76 was prepared in 85% yield over five steps. N-TIPS-silyltriflate 76 served as the precursor to the corresponding N-H and N-Boc compounds 77 and 78, respectively. Of note, when treated with CsF in the presence of furan (24), both substrates 76 and 77 are converted to the identical unprotected bicycle 80, likely via N-H indolyne intermediate **79**. ³² Free *N*-H indolynes of the type **79** have never been synthesized previously but provide a valuable synthetic tool for the synthesis of unprotected, benzenoid-substituted indoles.

As described earlier, our synthesis of an *N*-methyl-5,6-indolyne precursor proceeded in low yield (see Scheme 5). To address this limitation and access 5,6-indolyne precursors with alternative N-substitutents, we considered the strategies depicted in Scheme 9. Indolyne 5 could be derived from either regioisomeric silyltriflates 81 or 82, which in turn would be derived from 5- or 6-substituted precursors 83 or 86, respectively. Since

the 5-substituted carbamate was observed to favor formation of the 4,5-substituted species
$$84$$
 over the desired 5,6-substituted product 85 , we explored the use of 6-carbamylated substrates. Although C7 lithiation of 86 was favored when $R=Me$, it was hypothesized that the use of a bulky TIPS protective group would disfavor C7 lithiation, ultimately allowing access to 5-silylated product 88 .

87 Favored, R = Me

The execution of this approach to 5,6-indolynes is shown in Scheme 10. Commercially available 6-benzyloxyindole (89) was TIPS protected under standard conditions. Conversion of 90 to carbamate 91 proceeded in 82% yield using our robust two-step sequence. In the key *o*-lithiation/silylation experiment, functionalization of 91 occurred exclusively at C5 to deliver silylcarbamate 92. Analogous to previous studies, carbamate 92 was elaborated to *N*-TIPS silyltriflate 93, which in turn was readily converted to *N*-H and *N*-Boc silyltriflates 94 and 95, respectively.

The synthesis of 6,7-indolyne precursors with variable N-substituents proved challenging. Nevertheless, two routes were developed beginning from 6-hydroxyindole derivatives. The first-generation approach is shown in Scheme 11. Boc protection of benzyloxyindole 89 followed by treatment with H₂ and Pd/C furnished a hydroxyindoline intermediate. Subse-

Scheme 10

Scheme 11

98

quent reaction with *i*-PrNCO in the presence of Et₃N afforded carbamate **96**. *o*-Lithiation/silylation of carbamate **96** delivered 6,7-disubstituted indoline **97**, albeit with competitive functionalization at C5.³³ Nonetheless, DDQ oxidation furnished indole **98**, which was readily converted to silyltriflate **99**. The *N*-Boc group of **99** was removed by thermolysis to provide *N*-H indolyne precursor **100**.

A higher yielding route to *N*-H indolyne **100** is depicted in Scheme 12. *O*-Silylation and *N*-allylation of 6-hydroxyindole (**101**) afforded protected indole **102**. Subsequent elaboration of TBS ether **102** to carbamate **103** proceeded without event. Lithiation of carbamate **103**, followed by quenching with TMSOTf, furnished silylcarbamate **104** in 78% yield. After installing the silyltriflate (**104** \rightarrow **105**), the *N*-allyl group was removed³⁴ to deliver *N*-H silyltriflate **100**.

Regioselectivity in Nucleophilic Additions to Indolynes. Our studies demonstrate that nucleophilic additions to 4,5-indolynes can occur with significant regioselectivity. A combination of experimental and computational studies was undertaken to determine the origin of these observations. Quantum chemical

Scheme 12

$$\begin{array}{c} \text{1. TBSCI, imidazole, DMF} \\ \text{CH}_2\text{Cl}_2 & 0 \rightarrow 23 \text{ °C} \\ \text{2. NaH, ally bromide} \\ \text{DME, DMSO, } 0 \rightarrow 23 \text{ °C} \\ \text{(90% yield, 2 steps)} \\ \end{array} \\ \begin{array}{c} \text{1. TBSOT, THF, } 0 \text{ °C} \\ \text{2. } PrNCO, Et_3N \\ \text{CH}_2\text{Cl}_2 \\ \text{(79% yield, 2 steps)} \\ \end{array} \\ \begin{array}{c} \text{1. TBSOT, TMEDA,} \\ \text{Et}_2\text{O. THF, } -78 \rightarrow 23 \text{ °C} \\ \text{TMSOTf, } -95 \text{ °C$$

calculations were performed using Gaussian.35 The arynes and their transition structures for nucleophilic addition were optimized with B3LYP³⁶ and M06-2X³⁷ hybrid density functionals employing 6-31G(d) or 6-311+G(d,p) basis sets. In addition, optimizations were performed with the B2PLYP double hybrid functional³⁸ and with MP2 perturbation theory³⁹ using a 6-31G(d) basis set. All density functional calculations used a fine grid for numerical integration. Solvation effects were evaluated through single-point calculations using an implicit CPCM model of acetonitrile, 40 defining the solute surface by UAKS radii.41 In the manuscript we discuss the results of the B3LYP/6-31G(d) calculations, although optimizations at B3LYP/ 6-311+G(d,p) and M06-2X/6-311+G(d,p) levels of theory (see Supporting Information) give very similar aryne geometries and also predict the same sense of regioselectivity in each case studied.

The results of several nucleophilic additions to 4,5-indolyne **29** are shown in Table 4, in addition to the results of density functional computations performed at the B3LYP/6-31G(d) level of theory. The experimental preference for attack at C5 was matched well by the activation free energies of the competing transition structures for each of the nucleophiles we studied, while the magnitudes are usually exaggerated. Activation barriers are very low, in some cases zero, so that variational effects and dynamics may cause selectivities to be less than predicted by $\Delta\Delta G^{\ddagger}$. Cyanide addition has no energetic barrier, but approach of the nucleophile at C5 is favored over C4 for all distances. The major indolotriazole adduct formed from azide cycloaddition involves attack at C5 by the nucleophilic internal nitrogen. Ion pairing and entropic effects should cause these reactions to have positive barriers.

Figures 5 and 6, respectively, show the calculated structures of 4,5-indolyne **29** and transition state (TS) geometries for

⁽³³⁾ Attempts to lithiate the corresponding indole led to competitive C2 functionalization.

⁽³⁴⁾ For ruthenium-mediated olefin isomerization, see: (a) Kamijo, S.; Huo, Z.; Jin, T.; Kanazawa, C.; Yamamoto, Y. J. Org. Chem. 2005, 70, 6389–6397. (b) For oxidative cleavage, see: Alcaide, B.; Almendros, P.; Alonso, J. M. Tetrahedron Lett. 2003, 44, 8693–8695. (c) Alcaide, B.; Almendros, P.; Alonso, J. M. Chem.—Eur. J. 2006, 12, 2874–2879. (d) For Et₃N-promoted N-deformylation, see: Aizpurua, J. M.; Cossío, F. P.; Lecea, B.; Palomo, C. Tetrahedron Lett. 1986, 27, 4359–4362.

⁽³⁵⁾ Frisch, M. J. et al. *Gaussian 03*, revision C.02; Gaussian, Inc.: Wallingford, CT, 2004.

^{(36) (}a) Becke, A. D. J. Chem. Phys. 1993, 98, 5648–5652. (b) Lee, C.; Yang, W.; Parr, R. G. Phys. Rev. B 1988, 37, 785–789. (c) Vosko, S. H.; Wilk, L.; Nusair, M. Can. J. Phys. 1980, 58, 1200–1211. (d) Stephens, P. J.; Devlin, F. J.; Chabalowski, C. F.; Frisch, M. J. J. Phys. Chem. 1994, 98, 11623–11627.

⁽³⁷⁾ Zhao, Y.; Truhlar, D. G. *Theor. Chem. Acc.* **2008**, *120*, 215–241.

⁽³⁸⁾ Grimme, S. J. Chem. Phys. 2006, 124, 034108-1-034108-16.

⁽³⁹⁾ Head-Gordon, M.; Pople, J. A.; Frisch, M. J. Chem. Phys. Lett. 1988, 153, 503–506.

^{(40) (}a) Barone, V.; Cossi, M. J. Phys. Chem. A 1998, 102, 1995–2001.
(b) Cossi, M.; Rega, N.; Scalmani, G.; Barone, V. J. Comput. Chem. 2003, 24, 669–681.

⁽⁴¹⁾ Takano, Y.; Houk, K. N. J. Chem. Theory Comput. 2005, 1, 70-77.

⁽⁴²⁾ See Supporting Information for details.

Table 4. Nucleophilic Additions to 4,5-indolyne 29^a

TfO
$$\stackrel{\text{TMS}}{\stackrel{\text{Nuc}}}{\stackrel{\text{Nuc}}}{\stackrel{\text{Nuc}}{\stackrel{\text{Nuc}}{\stackrel{\text{Nuc}}}{\stackrel{\text{Nuc}}{\stackrel{\text{Nuc}}}{\stackrel{\text{Nuc}}}{\stackrel{\text{Nuc}}}{\stackrel{\text{Nuc}}}{\stackrel{\text{Nuc}}}{\stackrel{\text{Nuc}}}{\stackrel{\text{Nuc}}}{\stackrel{\text{Nuc}}}{\stackrel{\text{Nuc}}}{\stackrel{\text{Nuc}}}{\stackrel{\text{Nuc}}}{\stackrel{\text{Nuc}}}}{\stackrel{\text{Nuc}}}{\stackrel{\text{Nuc}}}}{\stackrel{\text{Nuc}}}}{\stackrel{\text{Nuc}}}{\stackrel{\text{Nuc}}}}{\stackrel{\text{Nuc}}}}{\stackrel{\text{Nuc}}}}{\stackrel{\text{Nuc}}}}{\stackrel{\text{Nuc}}}}{\stackrel{\text{Nuc}}}}{\stackrel{\text{Nuc}}}}}{\stackrel{\text{Nuc}}}}{\stackrel{\text{Nuc}}}}{\stackrel{\text{Nuc}}}}{\stackrel{\text{Nuc}}}}}{\stackrel{\text{Nuc}}}}{\stackrel{\text{Nuc}}}}{\stackrel{\text{Nuc}}}}{\stackrel{\text{Nuc}}}}{\stackrel{\text{Nuc}}}}}{\stackrel{\text{Nuc}}}}{\stackrel{\text{Nuc}}}}{\stackrel{\text{Nuc}}}}{\stackrel{\text{Nuc}}}}}{\stackrel{\text{Nuc}}}}{\stackrel{\text{Nuc}}}}{\stackrel{\text{Nuc}}}}{\stackrel{\text{Nuc}}}}}{\stackrel{\text{Nuc}}}}}{\stackrel{\text{Nuc}}}}{\stackrel{\text{Nuc}}}}{\stackrel{\text{Nuc}}}}}{\stackrel{\text{Nuc}}}}{\stackrel{\text{Nuc}}}}{\stackrel{\text{Nuc}}}}$$

trapping agent (Nuc)	yield (ratio)	(computed)
Me—OH	<i>80%</i> (3 : 1)	$\Delta \Delta G^{\ddagger} = 2.8$ (115 : 1)
\sim NH ₂	<i>91%</i> (12.5 : 1)	$\Delta\Delta G^{\ddagger} = 3.0$ (160 : 1)
N ₃ -Bn	86% (2.4 : 1)	$\Delta\Delta G^{\ddagger} = 0.6$ (2.5 : 1)
KCN	<i>85%</i> (3.3 : 1)	C-5 preferred ^b

^a Conditions: see Supporting Information. Computed ratios obtained from Boltzmann factors using B3LYP/6-31G(d) free energies including CPCM solvation by MeCN. ^b Attack at C5 is favored (see Supporting Information).

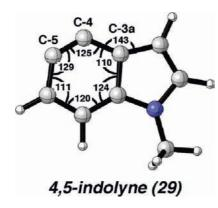
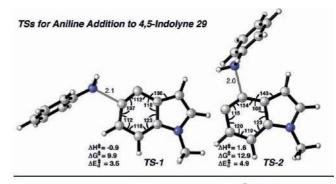
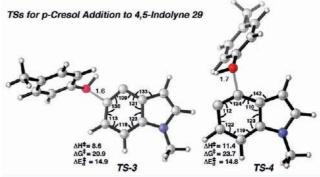


Figure 5. B3LYP/6-31G(d)-optimized structure of 4,5-indolyne 29.

nucleophilic addition of aniline, p-cresol, and methylazide (as a model for benzylazide used in experiment). For each of the nucleophiles, the bond angle of the terminus of the aryne that undergoes attack is flattened in the transition structure, whereas the angle at the other terminus is compressed. This picture can be understood in terms of the polarization of the C≡C bond, with developing positive charge at the site of attack and negative charge at the adjacent carbon. We also found that the computed distortion energies, $\Delta E_{\rm d}^{\ddagger}$, are useful in quantifying the transition state stabilities. These distortion energies (also termed deformation energy⁴³ or activation strain⁴⁴) are defined as the energies required to distort the indolyne and nucleophile into their TS geometries without interaction between them. These are shown in Figure 6. Computed distortion energies have been shown to correlate well with activation barriers in a number of bimolecular reactions: 1,3-dipolar cycloadditions, 45 1,4-dihydrogenations, Diels-Alder cycloadditions, 46 and cycloadditions involving fullerenes and nanotubes.⁴⁷ While this is the first time that distortion energies have been used to understand regioselec-





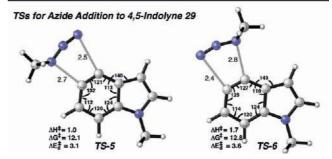


Figure 6. B3LYP/6-31G(d)-optimized TSs for addition of aniline, *p*-cresol, and methyl azide to indolyne **29**. Energies in kcal/mol.

tivities of additions to arynes, ^{13b} one of us previously explored the LUMO-lowering effect of bending distortions on alkynes and benzynes that leads to their greater reactivity toward nucleophiles over electrophiles. ⁴⁸

Internal angles of 4,5-indolyne **29** show that the aryne is distorted, particularly at C3a ($\theta_{\rm CCC}=110^{\circ}$ vs $\theta_{\rm HCC}=126^{\circ}$ in pyrrole). Nucleophilic attack at C5 relieves some of the strain at C3a (e.g., opening from 110° to 118° in **TS-1**), but attack at C4 adds to the unfavorable distortion at C3a (e.g., closing from 110° to 108° in **TS-2**). Attack at C4 has 1.4 kcal/mol greater distortion energy than at C5 due to compression at C3a, leading to a lower activation barrier.

The types of distortions present in the indolyne TSs shown in Figure 6 can be understood from the geometry for nucleophilic attack on benzyne (106). As shown in Figure 7, benzyne is flattened at the point of attack of aniline in TS-7 ($\theta_{CCC} = 136^{\circ}$), giving the orbital at the site of attack significant p character and a slight positive charge, while the adjacent angle is compressed ($\theta_{CCC} = 113^{\circ}$), increasing s character to stabilize the developing carbanion (see TS-8). We reasoned that nucleo-

⁽⁴³⁾ Morokuma, K. J. Chem. Phys. 1971, 55, 1236–1244.

⁽⁴⁴⁾ Bickelhaupt, F. M. J. Comput. Chem. 1999, 20, 114-128.

^{(45) (}a) Ess, D. H.; Houk, K. N. J. Am. Chem. Soc. 2007, 129, 10646–10647. (b) Ess, D. H.; Houk, K. N. J. Am. Chem. Soc. 2008, 130, 10187–10198.

⁽⁴⁶⁾ Hayden, A. E.; Houk, K. N. J. Am. Chem. Soc. 2009, 131, 4084–4089

⁽⁴⁷⁾ Osuna, S.; Houk, K. N. Chem.—Eur. J. 2009, 15, 13219–13231.

^{(48) (}a) Strozier, R. W.; Caramella, P.; Houk, K. N. J. Am. Chem. Soc. 1979, 101, 1340–1342. (b) Rondan, N. G.; Domelsmith, L. N.; Houk, K. N.; Bowne, A. T.; Levin, R. H. Tetrahedron Lett. 1979, 35, 3237– 3240.

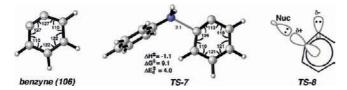


Figure 7. B3LYP/6-31G(d)-optimized benzyne (106) and TS for aniline addition. Energies in kcal/mol.

Table 5. Nucleophilic Additions to N-Me-5,6-indolyne^a

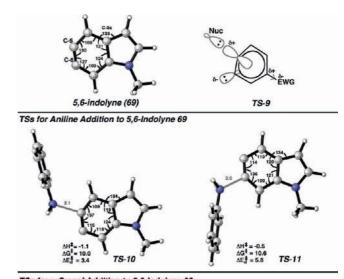
trapping agent (Nuc)	yield (ratio)	(computed)
trapping agent (ruc)	yield (latio)	(compared)
Ме—ОН	<i>64%</i> (2 : 1)	$\Delta\Delta G^{\ddagger} = 1.7$ (18:1)
	<i>73%</i> (3 : 1)	$\Delta\Delta G^{\ddagger} = 0.7$ (3.3 : 1)
N ₃ —Bn	<i>94%</i> (1.6 : 1)	$\Delta\Delta G^{\ddagger} = 0.4$ (1.8 : 1)
KCN	<i>84%</i> (1.7 : 1)	C-5 preferred ^b

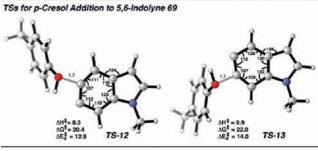
^a Conditions: see Supporting Information. ^b Attack at C5 is favored.

philic addition to unsymmetrical arynes (e.g., indolynes) is favored for attack at the carbon that requires minimal geometrical and energetic change from aryne to TS structure. This is the carbon at which the internal angle is larger as it is in the nucleophilic addition transition state. In the structure of 4,5-indolyne (see Figure 5), C5 is flatter than C4 (129° vs 124°), and accordingly, nucleophilic addition is preferred at C5.

Regioselectivities of nucleophilic attack on 5,6- and 6,7- indolynes were studied computationally prior to experiment. There is uniformly lower unsymmetrical distortion and lower addition selectivity in nucleophilic attack on 5,6-indolyne seen in the results of our calculations and also in experiment (Table 5). Figure 8 shows the computed structures of 5,6-indolyne 69 and the TSs for nucleophilic addition. The slightly greater flattening of 69 at C5 than at C6 (internal angles are 130° and 127°, respectively) can be attributed to electron withdrawal by the indole nitrogen (the charges at C5 and C6 are -0.01 and -0.03e, respectively). This facilitates attack at C5 in TS-10, TS-12, and TS-14, albeit to only a small extent, paralleling the reactivity depicted in TS-9.

In contrast to the 5,6-indolyne, the computed internal angles at the C \equiv C termini of 6,7-indolyne **71** are very different from each other with $\theta_{CCC}=135^{\circ}$ and 117° (Figure 9). Since the flatter of the two termini is more susceptible to nucleophilic attack, we expected that the 6,7-indolyne would display a high regiochemical preference for addition to C6. Nucleophilic attack on 6,7-indolyne at C6 is highly favored because of the smaller distortion energy, as the indolyne is already distorted into the TS geometry. ⁴⁹ In fact, the structure of 6,7-indolyne is practically identical to that of the TS for aniline addition to benzyne (see Figure 7, **TS-7**). There is no calculated energetic barrier for the attack at C6 by aniline, while C7 attack (**TS-12**) has a





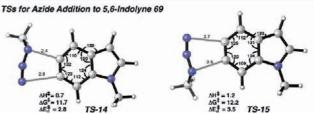


Figure 8. B3LYP/6-31G(d)-optimized 5,6-indolyne **69** and TSs for aniline addition. Energies in kcal/mol.

 $\Delta E_{\rm d}$ of 8.8 kcal/mol, which is higher than that for any other of the TSs computed for the indolyne isomers. These results are in accord with the greater selectivity for C6 attack shown here. Extremely high levels of regioselectivity are observed experimentally (Table 6), and even azide cycloaddition gives very high selectivity. The 6,7-indolynes also display remarkably high regioselectivity in cycloadditions with 2-substituted furans, unlike 4,5- and 5,6-indolynes. ^{12e} Complementary to our rationalization based on the distortion energies required to achieve the transition state geometry, Buszek and Cramer have also shown that regioselectivity of additions of electron-rich furans to indolynes are influenced by the computed polarization of the C \equiv C bond. ^{12e} This polarization is related to the unsymmetrical bending distortions of the indolyne.

Model for Predicting Regioselectivity in the Nucleophilic Addition to Indolynes and Unsymmetrical Arynes. These studies show that computed atomic charges at the triple bond termini are related to the asymmetric distortion of indolynes. On this basis, a distortion model for regioselective nucleophilic addition to fused arynes is depicted in Figure 10. Regioselectivity is controlled by the relative ease of distorting the aryne into the two possible transition structures shown. Unsymmetrical distortion is already present in ring-fused arynes, and electronwithdrawing groups (X) can further enhance this distortion by

⁽⁴⁹⁾ The nucleophilic attack of p-cresol on indolynes is accompanied by proton transfer, and the transition states appear to be 4-centered, since the proton transfer will occur without a barrier upon nucleophilic attack of the oxygen.

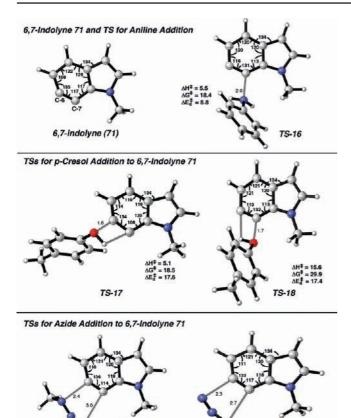
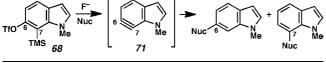


Figure 9. B3LYP/6-31G(d)-optimized 6,7-indolyne **71** and TSs for aniline, *p*-cresol, and methylazide addition. Energies in kcal/mol.

Table 6. Nucleophilic Additions to 6,7-Indolyne 71^a



trapping agent (Nuc)	yield (ratio)	(computed)
Ме—ОН	53% (C7 not observed)	$\Delta\Delta G^{\ddagger} = 11.4$ (solely C6)
NH ₂	91% (C7 not observed)	$\Delta\Delta G^{\ddagger} > 5.5^{b}$ (solely C6)
N ₃ —Bn	77% (C7 not observed)	$\Delta\Delta G^{\ddagger} = 2.7$ (63 : 1)
KCN	70% (C7 not observed)	C6 preferred ^c

^a Conditions: see Supporting Information. ^b C6 attack has no energetic barrier; C7 attack has $\Delta\Delta H^{\ddagger} = 5.5$. ^c Attack at C6 is favored (see Supporting Information).

polarizing the aryne. The unsymmetrical distortion biases nucleophilic attack to the flatter, more electropositive end of the aryne, leading to an energetically favorable decrease in ring distortion.

Furthermore, we advocate a comparison of computed internal angles in indolynes as a rapid and reliable method to predict nucleophilic regioselectivity. As exemplified in Figure 11, this predictive tool holds for other unsymmetrical arynes with fused rings, ^{50,51} in addition to arynes with adjacent polar substituents. ⁵² In all cases, the terminus of the aryne that is flatter, or more distorted, correlates to the experimentally favored site of

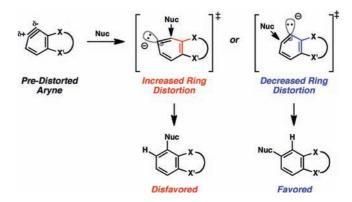


Figure 10. Distortion model for regioselective nucleophilic addition to fused arynes (X = electron-withdrawing group). The effect of X is larger than the more remote X'.

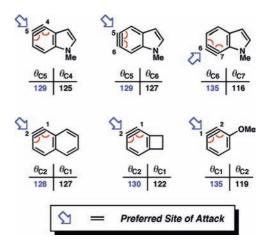


Figure 11. Internal angles for unsymmetrical arynes obtained from B3LYP/6-31G(d)-optimized geometries.

nucleophilic attack. The difference in internal angles also relates to the degree of regioselectivity, with higher selectivity observed in the addition to arynes that possess large differences between internal angles. If angle differences are small (4° or less), regioselectivity may be modest or somewhat variable. This predictive model functions at various different levels of theory, where the angles are essentially the same as in these cases.

Influence of N-Substituents on the Regioselectivity of Indolyne Reactions. With a predictive model for determining the regioselectivity in nucleophilic additions to indolynes, we examined the role of substituents on the presumed indolyne intermediates. Figure 12 shows the results of B3LYP/6-31G(d) geometry optimization on 4,5-, 5,6-, and 6,7-indolynes as a function of the nitrogen substituent. Computed geometries for the *N*-H indolynes and *N*-Me indolynes are very similar, indicating that their regioselectivities would also be very similar. Effects of Boc protection on the indolyne geometry were more noticeable: *N*-Boc-4,5-indolyne is slightly more distorted than the *N*-H and *N*-Me structures, while 5,6- and 6,7-indolynes were

⁽⁵⁰⁾ For experimental studies of naphthalyne, see: (a) Kauffmann, K.; Fischer, H.; Nürnberg, R.; Withwein, R. Justus Liebigs Ann. Chem. 1970, 731, 23–26. (b) Kolomeitsev, A. A.; Vorobyev, M.; Gillandt, H. Tetrahedron Lett. 2008, 49, 449–454.

⁽⁵¹⁾ For studies pertaining to benzynocycloalkanes, see: Hamura, T.; Ibusuki, Y.; Sato, K.; Matsumoto, T.; Osamura, Y.; Suzuki, K. *Org. Lett.* **2003**, *5*, 3551–3554.

⁽⁵²⁾ For an experimental study involving 3-methoxybenzyne, see: Yoshida, H.; Fukushima, H.; Ohshita, J.; Kunai, A. J. Am. Chem. Soc. 2006, 128, 11040–11041, and ref 8.

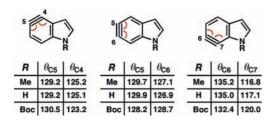


Figure 12. Internal angles for 4,5-, 5,6-, and 6,7-indolynes with varying N-substitutents from B3LYP/6-31G(d)-optimized geometries.

Table 7. Nucleophilic Additions to 4,5-Indolynes with Varying *N*-Substituents^a

trapping agent (Nuc)	N-substituent (R)	yield	ratio (C5:C4)
Me———OH	Me	80%	3 : 1
	H	67%	5 : 1
	Boc	68%	8.2 : 1
NH ₂	Me	91%	12.5 : 1
	H	93%	6.4 : 1
	Boc	84%	8.3 : 1
Bn-N ₃	Me	86%	2.4 : 1
	H	75%	1.7 : 1
	Boc	78%	5 : 1
KCN	Me	85%	3.3 : 1
	H	67%	3.4 : 1
	Boc	78%	3.5 : 1

 $[^]a$ Conditions: see Supporting Information. b Yield reported after Boc-protection.

slightly less distorted. Although some minor perturbations are observed, these computational results suggest that regioselectivity in nucleophilic additions to each indolyne would not vary significantly by changing the N-substituent from methyl to H or Boc.

As described earlier, our robust route to indolyl silyltriflates provided access to a variety of indolyne precursors with differing N-substituents. By employing these indolyne precursors in nucleophilic additions and formal cycloaddition reactions, we verified our computational predictions. Experimental results for the 4,5-, 5,6-, and 6,7-indolynes are shown in Tables 7, 8, and 9, respectively. As expected, only minor variations in regioselectivity were observed in all cases. It should be noted that in all reactions involving the *N*-H-6,7-indolyne (Table 9), products indicative of initial attack at C7 were also observed. Although it is not possible to significantly improve regioselectivities based on the N-substituent, these studies validate our predictive regioselectivity model and demonstrate that an array of indolyl silyltriflates can be used as building blocks for the synthesis of substituted indoles.

Influence of a C3 Halide Substituent on the Regioselectivities of 4,5-Indolyne Reactions. As a means to further probe our predictive regioselectivity model and ultimately improve regioselectivities, the influence of C3 halide substituents on 4,5-indolynes was evaluated. The results of geometry optimization (B3LYP/6-31G(d) for all atoms except Br, for which the Hay—Wadt LANL2DZ effective core poten-

Table 8. Nucleophilic Additions to 5,6-Indolynes with Varying *N*-Substituents^a

THO 5
$$\stackrel{F}{\longrightarrow}$$
 $\stackrel{Nuc}{\longrightarrow}$ $\stackrel{F}{\longrightarrow}$ $\stackrel{Nuc}{\longrightarrow}$ $\stackrel{N}{\longrightarrow}$ $\stackrel{Nuc}{\longrightarrow}$ $\stackrel{N}{\longrightarrow}$ $\stackrel{Nuc}{\longrightarrow}$ $\stackrel{N}{\longrightarrow}$ $\stackrel{Nuc}{\longrightarrow}$ $\stackrel{N}{\longrightarrow}$ $\stackrel{Nuc}{\longrightarrow}$ $\stackrel{Nuc}{\longrightarrow}$

trapping agent (Nuc)	<i>N</i> -substituent (R)	yield	ratio (C5:C6)
Ме—ОН	Me	64%	2:1
	H	72%	2:1
	Boc	72%	1.1:1
$\left\langle \begin{array}{c} - \\ - \\ \end{array} \right\rangle$ $- NH_2$	Me	73%	3 : 1
	H	91%	2.9 : 1
	Boc	83%	1.5 : 1
Bn—N ₃	Me	94%	1.6 : 1
	H	90%	1.8 : 1
	Boc	82%	1.3 : 1
KCN	Me	84%	1.7 : 1
	H	40% ^b	1.8 : 1
	Boc	67%	1.6 : 1

^a Conditions: see Supporting Information. ^b Yield reported after Boc-protection.

Table 9. Nucleophilic Additions to 6,7-Indolynes with Varying *N*-Substituents^a

THO
$$6$$
 7 $\frac{F}{N}$ Nuc 10^{-1} $\frac{F}{N}$ Nuc 10^{-1} $\frac{F}{N}$ \frac{F}

trapping agent (Nuc)	N-substituent (R)	yield	ratio (C6:C7)
Ме-—ОН	Me	53%	C6 only
	H	52%	10.7 : 1
	Boc	59%	C6 only
\sim NH $_2$	Me	91%	C6 only
	H	79%	13.8 : 1
	Boc	66%	C6 only
Bn−N ₃	Me	77%	C6 only
	H	60%	6.9 : 1
	Boc	63%	C6 only
KCN	Me	70%	C6 only
	H	44%	7.6 : 1
	Boc	80%	C6 only

^a Conditions: see Supporting Information.

tial⁵³ was used) for 3-bromo-4,5-indolyne **107** are shown in Figure 13. The internal angles at C5 and C4 were found to be 131° and 124°, respectively. This finding suggests that bromoindolyne **107** should display a greater preference for nucleophilic attack at C5 compared to its C3-unsubstituted derivative (for comparison, the desbromo derivative of **107** possesses internal angles of 129° and 125°; see Figure 5).

Our computational prediction was tested experimentally by the reaction of 3-bromosilyltriflate **49** (see Scheme 3 for preparation) with benzylazide in the presence of CsF (Scheme 13). Adduct **108a** was the major product obtained, showing that initial attack of the presumed indolyne intermediate **107** is

⁽⁵³⁾ Hay, P. J.; Wadt, W. R. J. Chem. Phys. 1985, 82, 299-310.

⁽⁵⁴⁾ Trapping of indolyne **107** with cyanide led to a 6.5:1 mixture of products, favoring attack at C5 over C4. This result reflects a notable improvement in regioselectivity compared to that seen in the reaction of the parent desbromo compound with cyanide (3.3:1 selectivity, see Table 1).

Figure 13. 3-Bromo-4,5-indolyne 107 and B3LYP/6-31G(d)-optimized geometry.

Scheme 13

favored at C5. Of note, the degree of regioselectivity was higher compared to that seen for the corresponding desbromo species (6.8:1 versus 2.4:1), consistent with our calculations. Analogous results were obtained in the nucleophilic addition of cyanide.⁵⁴ The fact that a bromo substituent could lead to improvements in regioselectivity is significant since the C3 bromide is easy to introduce. Moreover, after the necessary indolyne reaction, the bromide substituent could be either removed reductively or used as a handle for the installation of other functional groups.

Conclusion

In summary, we developed an efficient method for accessing a variety of indole derivatives that bear functional groups on the benzenoid ring. Our strategy relies on the generation of indolynes, which act as electrophilic indole surrogates, thus opposing the typical mode of indole reactivity. A series of 4,5-, 5,6-, and 6,7-indolynes are accessible from indolyl silyltriflate precursors and can be readily employed in both nucleophilic additions and formal cycloaddition processes. Varying degrees of regioselectivity are observed, and we have shown that these regioselectivities are controlled by distortion energies. These studies have led to the discovery of a simple model to predict the regioselectivity in the nucleophilic additions to indolynes and other unsymmetrical arynes. Applications of indolyne methodology in the synthesis of complex molecules are currently being explored in our laboratories.

Acknowledgment. We are grateful to the National Science Foundation (CHE-0548209 to K.N.H. and CHE-0955864 to N.K.G.) and the National Institute of General Medical Sciences, National Institutes of Health Grant (GM-36700 to K.N.H.), Dupont (N.K.G.), Boehringer Ingelheim (N.K.G.), the Foote Fellowship (S.M.B.), the Fulbright Commission, AstraZeneca, and the Royal Commission for 1851 (R.S.P) for financial support.

Supporting Information Available: Experimental details and compound characterization data; comparison of optimizations at different levels of theory, absolute energies, Cartesian coordinates, and full authorship of ref 35. This material is available free of charge via the Internet at http://pubs.acs.org.

JA1086485